INSURED PORTAL OVERVIEW



800.264.8085 | www.ascotwc.com





Access

- 1 Visit www.ascotwc.com
- 2 Click the "Insured Portal" Button



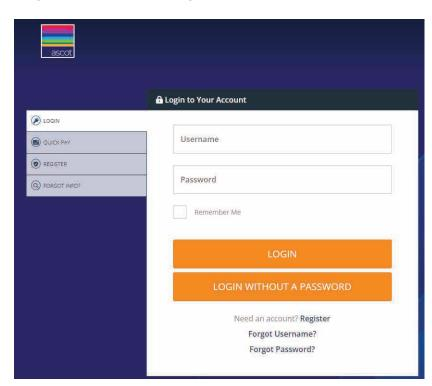
Transfer User to the Insured Portal: https://portal.ascotwc.com/Account/login?ReturnUrl=/
This URL can be bookmarked in any browser allowing a user to bypass the Ascot workers compensation website and skip a few clicks.

Login Options

- 1 Login if you are an existing user
- 2 Quick Pay if you want to make a one-time payment
 - No registration required
 - Requires Policy Number + Mailing Zipcode
- **3** Register a new user/account

A single policy can have unlimited unique users registered, including HR representatives, agents, brokers, CPAs, etc.

4 Forgot Info? Recover a forgotten username or password



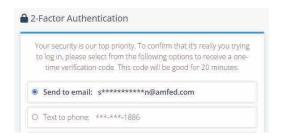


Registration

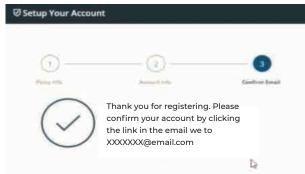
- 1 Requires a valid email address
- 2 User Name (can also be your email address)
- 3 Password containing 1 special character, 1 uppercase letter, 1 lowercase letter + 1 number
- 4 Mobile Phone Number is optional but...

2 Factor Authentication is used by this application to protect you + your account information.

Entering a mobile number allows a user to quickly receive the one-time password via text, along with helpful payments reminders



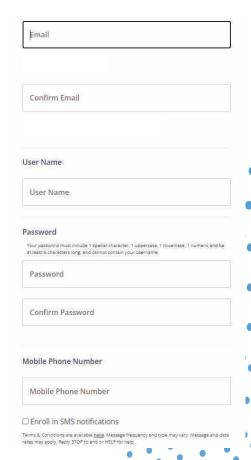
5 Confirm your account



This email will come from noreply@amfed.com with the subject "New User Registration - Confirmation email"

5 Login to your account

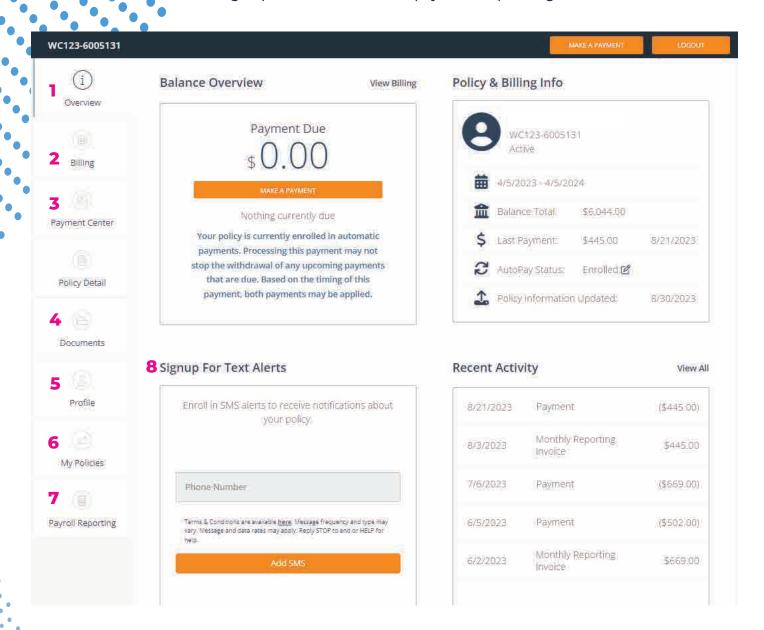






Once Logged In

- 1 Overview Dashboard with basic high level policy detail
- **2** Billing history of all invoices + payments
- 3 Store one or more bank account in the Payment Center + Enroll in AutoPay
- 4 Access + download policy related Documents
- **5** Manage Profile, user + login information
- 6 View past policy terms + information
- 7 Access Payroll Reporting system if you are on that payment plan
- 8 Sign up for Text Alerts about payments + pending cancellation



Client Centric.
Risk Centric.
Tech Centric.

